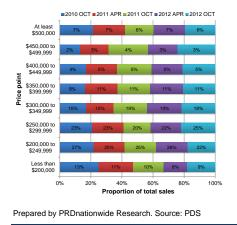
BALLARAT AREA Property Watch®

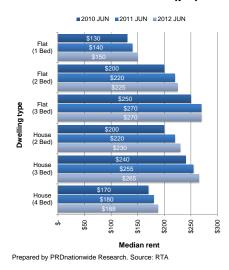
PRD nationwide



HOUSE PRICE POINTS



MEDIAN RENTS - 3350(pc)

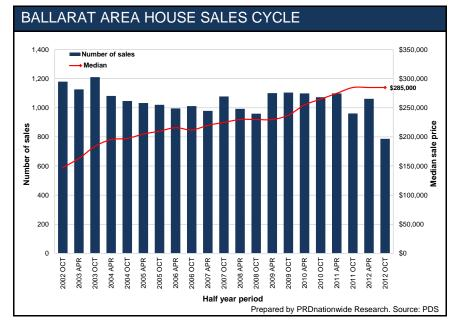


BALLARAT AREA MARKET OVERVIEW

The following Property Watch report is the result of an investigation into the historic and current market trends of the Ballarat Local Government Area (LGA) encompassing both the greater Ballarat urban area and outlying towns spanning an area of 740 square kilometres. The suburb of Ballarat as well as Alfredton, Sebastopol and Wendouree comprise over 60% of the housing, unit and vacant land sales market.

The Ballarat Area housing market has seen a consistent spread of price point sales since October 2010 prompting the plateau in median house price at \$285,000 as at October 2012, yet representing a 7.0 per cent increase on October 2011. Sales activity for the Ballarat Area housing market has decreased to 787 (down 18 per cent) for the six months to October 2012 compared to the 1,062 sales of April 2012 period.

The Ballarat Area housing market in comparison with the remainder of Victoria has seen well above average capital growth of up to 15.2 per cent for the 10-year period to October 2012 currently 6.2 per cent for the 6-month period ending October 2012.



While the majority of regional Victorian centres including the Ballarat Area housing market have seen decreasing activity levels since October 2011, there remains to be positive sentiment regionally. With increased consumer confidence the Ballarat area is witnessing a consistency in the housing market which will see home buyers and prospective investors return, setting the scene for a positive 2013.

While residential house and unit purchasers currently remain in a state of flux, the Ballarat Area rental market has become increasingly reliable for investors since June 2012 due to the simultaneous settlement drop in the housing and unit sales numbers as well as an increase in local investment in the Ballarat Area with 156 million dollars of development expected to be completed by July 2013.

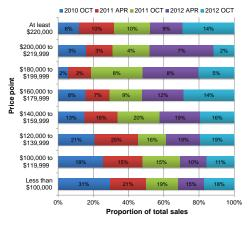
MARKET INDICATORS

Change from Last	Year	Half Year
HOUSE SALES	₽	
HOUSE MEDIAN		
HOUSE RENTS	4	
LAND SALES		₽
LAND MEDIAN		₽
UNIT SALES	₽	₽
UNIT MEDIAN		₽
UNIT RENTS		

The indicators depicted above are based on the year ending 30 June 2012, with exception to rental indicators which are based on the year ending 30 October 2012.

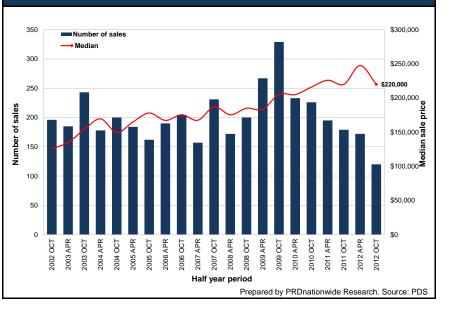
With increased consumer confidence the Ballarat Area is seeing a consistency in the housing market which will see home buyers and prospective investors return, setting the scene for a positive 2013.

LAND PRICE POINTS

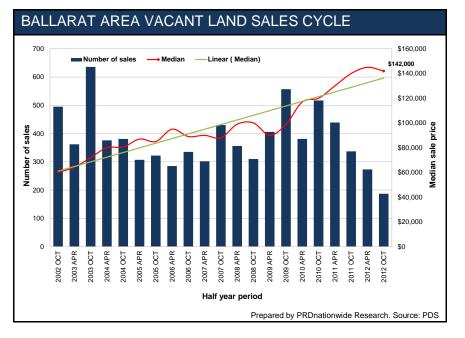


Prepared by PRDnationwide Research. Source: PDS

BALLARAT AREA UNIT SALES CYCLE



As previously mentioned, the Ballarat Area has witnessed consistent capital growth in all residential markets over the past 10-year cycle although recently house and unit sales numbers have dwindled 18 and 30 per cent respectively since October 2011. Similarly, the Ballarat Area unit market has witnessed 11 per cent decline in median price for the 6-month period to October 2012 due to the aforementioned drop in total unit sales.



The Ballarat Area vacant land market has reportedly seen encouraging interest from developers since April 2012 despite sales figures currently declining. The increase is due to economic factors including the projected Victorian population and household growth figures, 15.5% median price increase since October 2010, as well as the predicted upturn in developer confidence.

With these economic growth indicators as well as increase in enquiry levels in the Ballarat Area and the announcement of the Victorian government offering an additional \$16,000 in potential savings for all potential Victorian first-home buyers, including existing homes, The increased likelihood of the Ballarat Area property market stabilizing with expected total sales and median price growth is predicted toward the end of 2013.

Research Analyst | Angus McLean P (07) 3026 3357 F (07) 3166 0457 E angusmclean@prd.com.au PRDnationwide Ballarat | Principal Neil Jens P (03) 5331 1111 F (03) 5331 5778 E ballarat@prd.com.au

Prepared by PRDnationwide Research. Source: PDS, ABS, Residential Tenancy Authority. PRDnationwide does not give any warranty in relation to the accuracy of the information contained in this report. If you intend to rely upon the information contained herein, you must take note that the information, figures and projections have been provided by various sources and have not been verified by us. We have no belief one way or the other in relation to the accuracy of such information, figures and projections. PRDnationwide Research Solar and projections. PRDnationwide will not be liable for any loss or damage resulting from any statement, figure, calculation or any other information that you rely upon that is contained in the material. Prepared by PRDnationwide Research Solar Market Solar and Volumes are calculated by PRDnationwide Research. Use with written permission only. All other responsibilities disclaimed. © 2013